Bendigo Managed Wholesale Funds Active Funds



Monthly fund update - April 2020

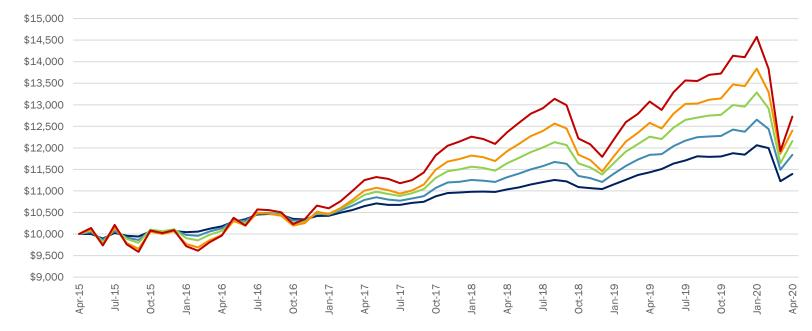
Investment approach

Each Fund invests via a selection of high quality, specialist investment managers across a variety of asset classes. Each Fund's investment portfolio is constructed in a manner that Sandhurst believes will meet the investment return objective of each Fund. Each Fund aims to provide a total return after fees in excess of a stated percentage above inflation over a full market cycle (typically 7 to 10 years), where inflation is measured by the Australian Consumer Price Index (CPI).

Fund performance ¹ as at 30 April 2020	Morningstar Rating [™] Overall ²	Morningstar Category Rank 5 Year ²	3 months %	1 year %	3 years %p.a.	5 years %p.a.	Fund size \$m
Bendigo Defensive Wholesale Fund Peer Comparison	***	9 / 18	- 5.51 -3.73	- 0.32 0.92	2.29 2.54	2.69 2.64	\$36.59
Bendigo Conservative Wholesale Fund Peer Comparison	****	18 / 121	- 6.45 -5.39	-0.01 -0.19	3.14 <i>2.</i> 59	3.43 2.72	\$158.21
Bendigo Balanced Wholesale Fund Peer Comparison	****	13 / 113	- 8.48 -9.09	-0.82 -2.69	3.69 2.52	3.99 3.05	\$180.80
Bendigo Growth Wholesale Fund Peer Comparison	****	26 / 197	-10.40 -11.58	-1.43 -3.94	4.06 2.74	4.39 3.44	\$69.48
Bendigo High Growth Wholesale Fund Peer Comparison	****	15 / 119	-12.69 -14.62	-2.66 -6.16	4.19 2.84	4.94 3.75	\$22.06

An example of how your investment grows

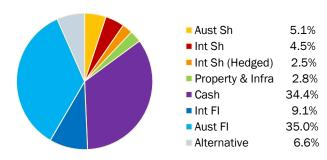
Growth of \$10,000 over 5 years¹ (Based on historic Fund performance over 5 years)



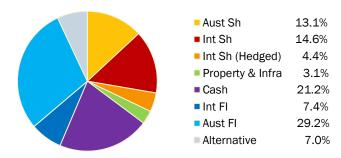
Fund Facts	APIR Code	Fund inception date	Distribution frequency	Return objective	Recommended investment timeframe	Risk level	Management costs ³	Buy / Sell spread ³
Bendigo Defensive Wholesale Fund	STL0029AU	30 Sept 2011	Half yearly	CPI + 1.5%	2 years +	Low	0.60% p.a.	+0.09%/-0.47%
Bendigo Conservative Wholesale Fund	STL0012AU	6 June 2002	Half yearly	CPI + 2%	3 years +	Low to medium	0.72% p.a.	+0.12%/-0.43%
Bendigo Balanced Wholesale Fund	STL0013AU	6 June 2002	Half yearly	CPI + 3%	4 years +	Medium	0.82% p.a.	+0.15%/-0.34%
Bendigo Growth Wholesale Fund	STL0014AU	6 June 2002	Half yearly	CPI + 4%	5 years +	Medium to high	0.92% p.a.	+0.18%/-0.24%
Bendigo High Growth Wholesale Fund	STL0030AU	30 Sept 2011	Half yearly	CPI + 5%	7 years +	High	0.99% p.a.	+0.21%/-0.20%

Asset allocation

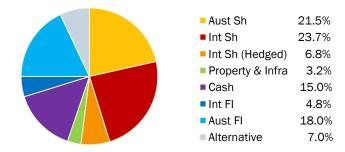
Bendigo Defensive Wholesale Fund



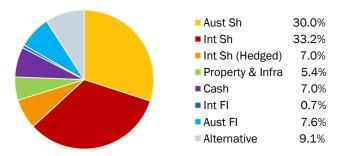
Bendigo Conservative Wholesale Fund



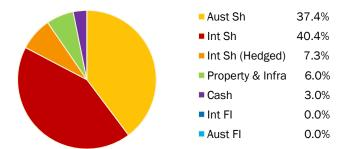
Bendigo Balanced Wholesale Fund



Bendigo Growth Wholesale Fund



Bendigo High Growth Wholesale Fund



Unit prices as at 30 April 2020	Application price	Withdrawal price
Bendigo Defensive Wholesale Fund	\$1.07207	\$1.06607
Bendigo Conservative Wholesale Fund	\$1.04221	\$1.03649
Bendigo Balanced Wholesale Fund	\$0.96706	\$0.96233
Bendigo Growth Wholesale Fund	\$0.91049	\$0.90668
Bendigo High Growth Wholesale Fund	\$1.23001	\$1.22498

Make the most of your investment

You need \$50,000 to start an investment in one of our Bendigo Managed Wholesale Funds

▶ The power of compounding
Compounding can be a powerful tool in wealth
creation. Reinvesting distributions can be one of the easiest
and cheapest ways to increase your holdings over time. You're
compounding your investment's growth by continually adding
more units which, in turn, will generate distributions of their
own.

Why not reinvest your half yearly distributions?

► The benefits of making it regular

Making regular contributions to your investment can both grow
your investment and smooth the effects of market highs and

Why not add a Regular Savings Plan to your investment? You can establish one from as little as \$50 per month.

You can also use BPAY^{\otimes} to add to your investment at any time with as little as \$100. See your statement for your BPAY reference number.

® Registered to BPAY Pty Ltd ABN 69 079 137 518

Do you have any questions?

For further information contact us on 1800 634 969 or visit www.sandhursttrustees.com.au

Performance commentary

Across all the risk profiles the Funds had a strong month, buoyed by recovering markets. Active managers provided benefit with Bennelong (Australian equities) up 12%, Ellerston Australian microcaps up 25% and Franklin Global Growth 8.4% the pick of the managers. Active asset allocation detracted from returns with a conservative bias to growth assets and a predominately unhedged exposure working against returns. Overall, the majority of Funds managed to beat their peer group over the month.

Looking forward the funds remain conservatively positioned given the challenging outlook for earnings growth with portfolio hedges through US dollar exposure, long dated treasury bonds, gold and the Triple3 volatility fund.

Economic commentary

Following the 36% selloff on S&P 500 Index from the February peak to the March low, the Australian ASX 200 Index and the US S&P 500 Index rose 8.8% and 12.7% respectively in April, buoyed by unprecedented central bank liquidity and government fiscal support. Whilst perhaps not as eventful as the month of March, April still offered plenty with the oil price collapsing into negative territory. Oil producers remained stubborn to cut supply and the reduction in demand brought on by Coronavirus isolation measures, brought about a large supply to demand imbalance, bringing the price on Western Texas oil (WTI) spot on the 21st of April to negative \$37 a barrel. More recently oil production cuts as well as the gradual reopening of many economies has brought about some stabilisation with the WTI spot price closing at \$18.8 at the end of April.

During the lockdown, the hardest hit industries are among services and entertainment sectors. The uncertainty about the future has spilled over to almost all other business, resulting in significant reduction of production and investment, project delays and reversal of future expectations. Governments and Central Banks around the world have been providing support to struggling households and business, in forms of cash rate cuts, stimulus packages, social welfare assistances, asset purchasing programs and term funding facilities for the banking system. This combination of reactions has provided households with a financial backstop and liquidity to alleviate market dysfunction in its stressed condition.

Looking forward investment markets face a combination of fast evolving forces, being central bank liquidity and fiscal government support, a gradual relaxation of restrictions and the risk of "second wave" which is still present and largely unknown. Some industries are experiencing permanent structural change, while employees adapt to flexible working arrangements. There are undoubtedly negative effects on economies in the short term, however with all the efforts to combat this pandemic, the Reserve Bank of Australia expects the recovery to take us into mid-2022.

Footnotes

- 1. Fund performance figures are calculated before tax and after fees and costs; using withdrawal prices and assumes distributions are reinvested. Past performance is not an indication of future performance.
- 2. Bendigo Defensive Wholesale Fund received a 3-Star Overall Morningstar Rating™ out of 18 Multisector Conservative funds as of 30 April 2020 and a 3-Star Five year rating out of 18 Multisector Conservative funds as of 30 April 2020. Source: www.morningstar.com.au/Funds/FundReport/19293

Bendigo Conservative Wholesale Fund received a 4-Star Overall Morningstar Rating[™] out of 127 Multisector Moderate funds as of 30 April 2020 and a 4-Star Five year rating out of 121 Multisector Moderate funds as of 30 April 2020. Source: www.morningstar.com.au/Funds/FundReport/13196

Bendigo Balanced Wholesale Fund received a 5-Star Overall Morningstar Rating™ out of 125 Multisector Balanced funds as of 30 April 2020 and a 4-Star Five year rating out of 113 Multisector Balanced funds as of 30 April 2020. Source: www.morningstar.com.au/Funds/FundReport/13195

Bendigo Growth Wholesale Fund received a 4-Star Overall Morningstar RatingTM out of 204 Multisector Growth funds as of 30 April 2020 and a 4-Star Five year rating out of 197 Multisector Growth funds as of 30 April 2020. Source: www.morningstar.com.au/Funds/FundReport/13197

Bendigo High Growth Wholesale Fund received a 4-Star Overall Morningstar Rating™ out of 131 Multisector Aggressive funds as of 30 April 2020 and a 4-Star Five year rating out of 119 Multisector Aggressive funds as of 30 April 2020. Source: www.morningstar.com.au/Funds/FundReport/19294

© 2020 Morningstar, Inc. All rights reserved. Neither Morningstar, its affiliates, nor the content providers guarantee the data or content contained herein to be accurate, complete or timely nor will they have any liability for its use or distribution. Any general advice or 'class service' have been prepared by Morningstar Australasia Pty Ltd (ABN: 95 090 665 544, AFSL: 240892) and/or Morningstar Research Ltd, subsidiaries of Morningstar, Inc, without reference to your objectives, financial situation or needs. Refer to our Financial Services Guide (FSG) for more information at www.morningstar.com.au/s/fsg.pdf. You should consider the advice in light of these matters and if applicable, the relevant Product Disclosure Statement before making any decision to invest. Our publications, ratings and products should be viewed as an additional investment resource, not as your sole source of information. Past performance does not necessarily indicate a financial product's future performance. To obtain advice tailored to your situation, contact a professional financial adviser.

The 'Morningstar Rating' is an assessment of a fund's past performance – based on both return and risk – which shows how similar investments compare with their competitors. A high rating alone is insufficient basis for an investment decision. 'Peer Comparison' performance refers to the performance of the relevant 'Morningstar Category' for the stated period. Investments are placed into Morningstar Categories based on their compositions and portfolio statistics so that investors can make meaningful comparisons. 'Morningstar Category Rank' is the Fund's performance rank relative to all funds in the same Morningstar Category.

3. Other fees and costs may apply. See the Product Disclosure Statement for full details.

The managed funds detailed in this update (individually referred to as 'Fund' or collectively as 'Funds') are issued by Sandhurst Trustees Limited (Sandhurst) ABN 16 004 030 737 AFSL 237906 a subsidiary of Bendigo and Adelaide Bank Limited (the Bank) ABN 11 068 049 178 AFSL 237879. Sandhurst and the Bank receive remuneration on the issue of the Funds or the service they provide, full details of which are contained in the relevant Product Disclosure Statement (PDS). Investments in the Funds are not deposits with, guaranteed by, or liabilities of the Bank or any of its related entities. Economic and outlook forecasts are not guaranteed to occur. Sandhurst has prepared this document based on information available to it. The information and opinions provided in this document have not been verified and Sandhurst has no obligation to notify you in the event that any information or opinions change. No representation is made to the fairness and accuracy of the information, opinions and conclusions contained in this document. This update is provided by Sandhurst and contains general advice only. Please consider your situation and read the relevant PDS available at www.sandhursttrustees.com.au/pds, any Bendigo Bank branch or by phoning 1800 634 969 before making an investment decision.

The information is current as at 30 April 2020 (unless stated otherwise) and is subject to change without notice.

